10

The Ten Heavenly Stems

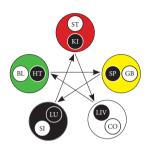
Shí Tiān Gān



The Ten Heavenly Stems

The number ten is a multiple of the number five and therefore represents Heavenly Qi

The ten Stems represent Heavenly influence according to a ten-year cycle and in man are represented by the ten organs



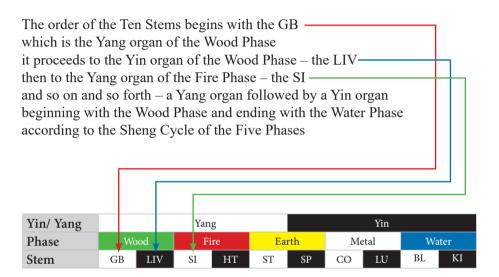
The ten-year cycle reflects change between Yin and Yang according to the Five Phases

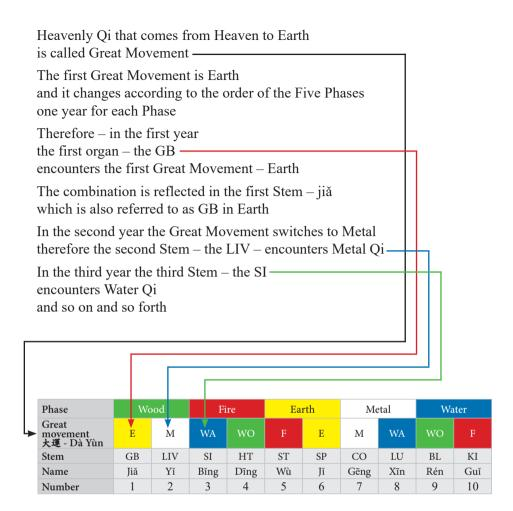
The first five years are Yang in relation to the last five years which are more yin The ten Stems are arranged in accordance with the Five phases according to the Sheng Cycle -Every two Stems (years) is associated with one phase The first two years are associated with the Wood Phase – generation The next two Stems are associated with the Fire Phase – expansion The fifth and sixth Stems are associated with the Earth Phase – harmonization The seventh and eighth Stems are associated with the Metal Phase - convergence And the ninth and tenth Stems are associated with the Water Phase – retreat Yin/ Yang Yin Yang Phase Fire Earth Metal Water 4 3 5 Stem 10

Sheng Cycle

All odd number years are Yang years and are marked with the symbol + (plus) The even years are Yin years and are marked with the symbol – (minus)

Number	1	2	3	4	5	6	7	8	9	10
Polarity	+	-	+	-	+	-	+	-	+	-





The first Stem is called - GB in Earth

The second Stem – LIV in Metal

The third Stem - SI in Water

The forth Stem - HT in Wood

The fifth Stem - ST in Fire

The sixth Stem - SP in Earth

The seventh Stem - CO in Metal

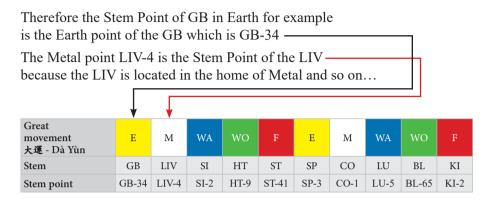
The eighth Stem - LU in Water

The ninth Stem - BL in Wood

The tenth Stem - KI in Fire

Stem Point

The Stem Point is an Element point¹ on the meridian of the Stem that corresponds to the Great Movement



In the Clinic

Stem Qi which is the result of date of birth is considered to be Qi that is accentuated in Man

When the umbilical cord is cut and the child is physically disconnected from his mother he experiences his first Heavenly Qi as an independent entity

This Qi resonates within him in an accentuated manner and therefore in general we try to refrain from needling the points that belong to the Stem meridian

Stem Points reflect the essence of the strength of Man therefore we try harder to avoid needling the Stem point based on the understanding that to the greatest extent possible it is preferable to not touch man's accentuated Qi

There are cases in which needling the points of the Stem meridian and even the Stem Point is correct for example when a person's strength is working against him but these are exceptional cases

¹⁻ See: the hourly points, p. 203.

Summary of the characteristics of the Stems

Yin/ Yang			Yang	5	Yin							
Phase number	1		2		3		4		5			
Phase	Wood		Fire		Earth		Metal		Water			
Direction	East		South		Center		West		North			
Emanation	Yuán		Hēng		Qiàn		Lì		Zhēn			
→ Sheng Cycle →												
Stem number	1	2	3	4	5	6	7	8	9	10		
Polarity	+	-	+	-	+	-	+	-	+	-		
Name	Jiă	Yĭ	Bĭng	Dīng	Wù	Jĭ	Gēng	Xīn	Rén	Guĭ		
Character	甲	乙	丙	丁	戊	己	庚	辛	壬	癸		
Great movement	Earth	Metal	Water	Wood	Fire	Earth	Metal	Water	Wood	Fire		
Stem	GB	LIV	SI	HT	ST	SP	CO	LU	BL	KI		
Stem point	34	4	2	9	41	3	1	5	65	2		

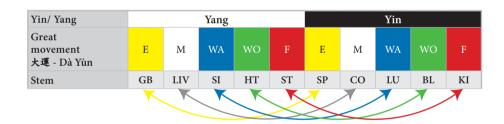
Unlike (Opposing) Qi

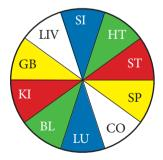
The opposing Stem (which is both complementary and opposing) is the Stem with the identical Great Movement

The GB is a Stem with Earth Great Movement as is the SP therefore these two Stems oppose one another but also complement one another

The GB is located in the Yang portion of the cycle of Stems (the first five years) and the SP is located in the Yin portion of the cycle (the last five years)

The two Stems have a common relationship due to the Great Movement (in this case Earth) to which they belong



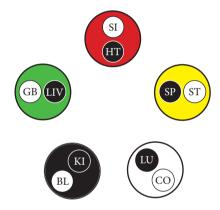


Like Qi

When the patient is balanced and we seek to establish this balance on the Stem level we can use points of the meridian that is the Stem's partner on the level of the Five Phases

The LIV and the GB are paired on the Element level and they balance one another so are the HT and the SI and so on...

Also when the patient is very weak we use the corresponding Qi to support him



Stems' Energetic Impact on Man

The Ten Stems are linked to a person's time of birth and therefore have an ongoing influence on their Qi

The influence is impressed upon the person for their entire life this influence is manifested in all the layers

A person's energetic characteristics are influenced by different sources:

- genetic cargo
- life surroundings
- and Qi at the time of birth

The genetic cargo received from one's parents has a decisive impact on the person and shapes his or her character on all layers physical emotional and energetic

The environment in which people live the food they eat the water they drink the air they breathe and the emotional environment to which they are exposed influence them and shape their character

The Heavenly Qi resonating in humans has a small influence though small however this influence is permanent and ongoing and may find expression in the individual when the body falls out of balance

Summary of the Clinical Possibilities of Using Stems thus Far

 The Stem reflects intensified Qi that is radiated from Heaven in a certain year

Whoever is born in that year is first exposed to this Heavenly Qi at the moment of birth this Qi resonates within him in an accentuated manner throughout his life

This Qi is a strength and to avoid weakening it it is therefore preferable to refrain from needling points belonging to the Stem and particularly the Stem Point

- 2. In states of imbalance it is recommended to use points from the opposing Stem Unlike Qi
- 3. If the person is balanced or very weak we can use complementary Like Qi —

Beyond these three basic clinical possibilities the use of Stems in the clinic is part of a broader conception of treatment that includes a mixture of Qi from the Stems the Branches and the divisions in accordance with date of birth

This method of calculation is called the Table of the Five Movements and the Six Qi or the "Table of Stems and Branches" it appears later in this book – on p. 174.

